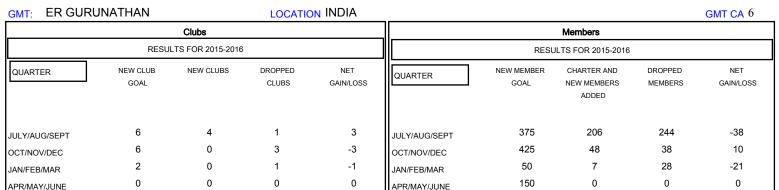
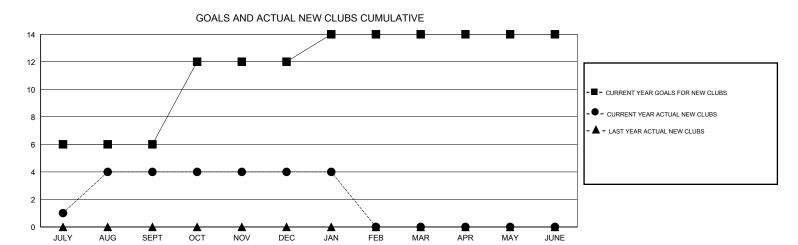


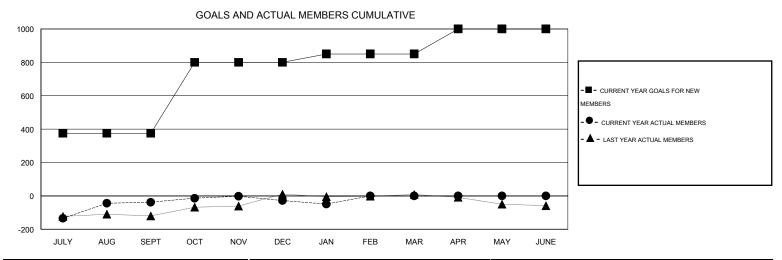
MONTHLY MEMBERSHIP PROGRESS REPORT

District 316 E

Results as of: 1/31/2016







DROPPED CLUBS: 5		31 CLUBS OF 55 ADDED 1 OR MORE NEW MEMBERS	GENDER DISTRIBUTION MALE 1,492 (73.53%)	
DROPPED MEMBERS			FEMALE	537 (26.47%)
DECEASED	4	CLICK HERE FOR HEALTH		4.04
CLUB CANCELLED	36	ASSESSMENT DATA	FAMILY UNIT MEMBERS	1,04
OTHER	270		HEAD OF HOUSEHOLD	49
TOTAL	310		NON-HEAD OF HOUSEHOLD	54